Morinville Free Press

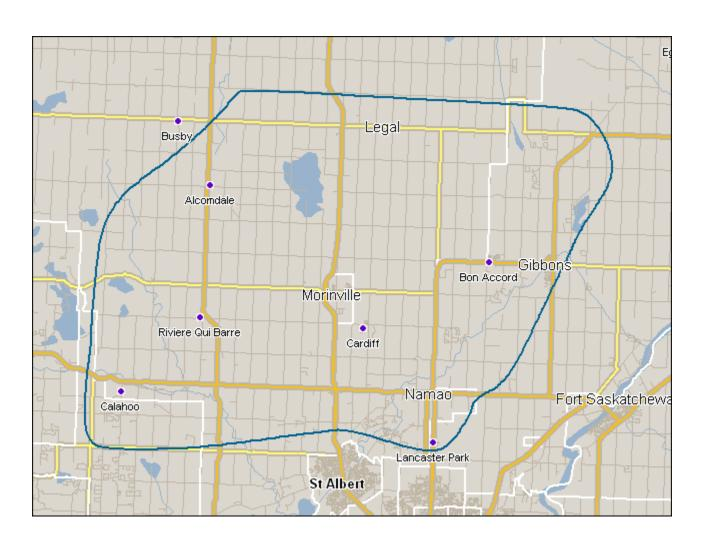
Publication: Morinville Free Press

Code: 80148

Market: Morinville, AB Population: 16 222

Publishing Day: Tuesday

Source: ComBase 2008/2009 Study

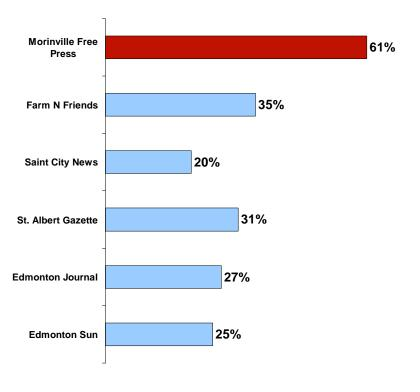


The measurement geography is based on data from Market Analyzer at a minimum 45% household penetration for controlled circulation papers and a minimum 30% household penetration for paid papers.

Readership and Demographics

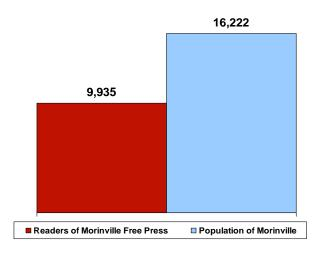
NET READERSHIP*

61% of Morinville adults read any of the last 4 issues of Morinville Free Press.



NET READERS

9,935 Morinville adults read any of the last 4 issues of Morinville Free Press.



^{*} cumulative readership - read any of the last four issues of community paper / read any of the last five weekday issues of daily newspaper

NEWSPAPER READERSHIP

- 70% of Morinville adults read any community newspaper.
- 39% of Morinville adults read any daily newspaper.
- 36% of Morinville adults can only be reached with community newspapers.

READER DEMOGRAPHICS: Morinville Free Press

 68% of females read Morinville Free Press.*

GENDER	
Male	55%
Female	68%
AGE	
18-34 years old	59%
35-49 years old	65%
50+ years old	60%
EDUCATION	
High School or less	56%
Tech. or College	70%
University +	63%
HOUSEHOLD INCOME	
<\$30K	75%
\$30-49K	51%
>\$50K	70%
RESIDENCE	
Own Residence	61%
Rent Residence	58%
FAMILY STATUS	
With children	72%
Without children	53%

Media Habits

REASONS FOR READING COMMUNITY NEWSPAPERS

47% of Morinville Free Press readers said they read their community newspaper for advertising.

	Morinville Free Press Readers*	Community Newspaper Readers**
Editorial	40%	38%
Local News	89%	87%
Local Events	83%	80%
Classified	43%	43%
Real Estate	47%	46%
Jobs/Employment	39%	38%
Advertising	47%	44%
Flyers	47%	46%

^{*}read any of the last four issues of community newspaper

READERSHIP OF FLYERS DELIVERED WITH COMMUNITY NEWSPAPERS

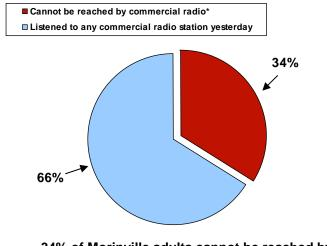
(Read Always Or Sometimes)

53% of community newspaper readers always or sometimes read Automotive flyers delivered in their community newspaper.

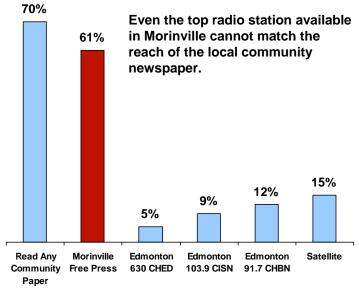
Automotive Supply or Service	53%
Computer Hardware or Software	57%
Department Stores including Clothing	75%
Drug Store or Pharmacy	69%
Fast Food Restaurant	52%
Furniture or Appliances or Electronics	77%
Grocery Store	84%
Home Improvement Store	85%
Investment or Banking Services	28%
Telecommunication and Wireless Products	31%
Other Products or Services	65%

COMMUNITY PRINT MEDIA VS. RADIO

A newspaper is often read by more than one person and has a long shelf life. Radio is a fragmented medium requiring many ads on many stations to effectively reach the market.



34% of Morinville adults cannot be reached by commercial radio.



*did not listen to radio yesterday or listened to CBC only

Source: ComBase 2008/2009

^{**} read any community newspaper