Provost News

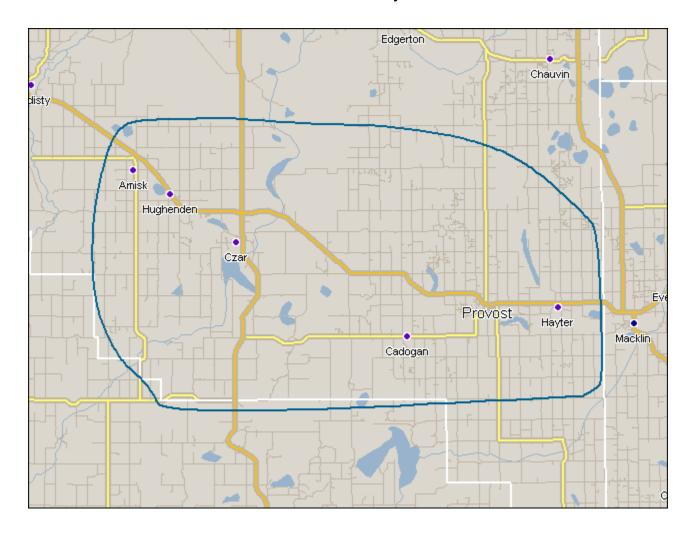
Publication: Provost News

Code: 80053

Market: Provost, AB Population: 3 456

Publishing Days: Wednesday

Source: ComBase 2008/2009 Study

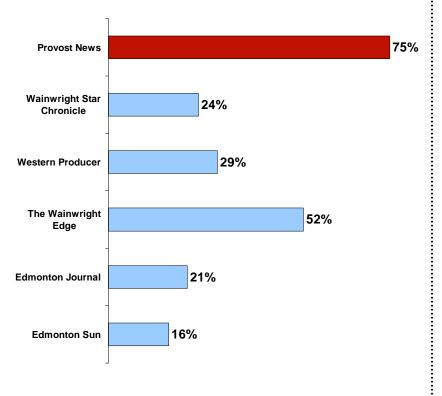


The measurement geography is based on data from Market Analyzer at a minimum 45% household penetration for controlled circulation papers and a minimum 30% household penetration for paid papers.

Readership and Demographics

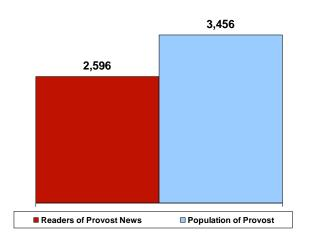
NET READERSHIP*

75% of Provost adults read any of the last 4 issues of Provost News.



NET READERS

2,596 Provost adults read any of the last 4 issues of Provost News.



^{*} cumulative readership - read any of the last four issues of community paper / read any of the last five weekday issues of daily newspaper

NEWSPAPER READERSHIP

- 90% of Provost adults read any community newspaper.
- 32% of Provost adults read any daily newspaper.
- 59% of Provost adults can only be reached with community newspapers.

READER DEMOGRAPHICS:

Provost News

 82% of females read Provost News.*

GENDER	
Male	69%
Female	82%
AGE	
18-34 years old	61%
35-49 years old	79%
50+ years old	78%
EDUCATION	
High School or less	71%
Tech. or College	76%
University +	84%
HOUSEHOLD INCOME	
<\$30K	94%
\$30-49K	95%
>\$50K	68%
RESIDENCE	
Own Residence	74%
Rent Residence	87%
FAMILY STATUS	
With children	65%
Without children	83%

Media Habits

REASONS FOR READING COMMUNITY NEWSPAPERS

49% of Provost News readers said they read their community newspaper for advertising.

	Provost News Readers*	Community Newspaper Readers**
Editorial	49%	50%
Local News	90%	90%
Local Events	82%	82%
Classified	56%	56%
Real Estate	28%	32%
Jobs/Employment	34%	35%
Advertising	49%	53%
Flyers	24%	29%

^{*}read any of the last four issues of community newspaper

READERSHIP OF FLYERS DELIVERED WITH COMMUNITY NEWSPAPERS

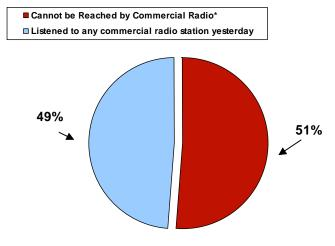
(Read Always Or Sometimes)

45% of community newspaper readers always or sometimes read Automotive flyers delivered in their community newspaper.

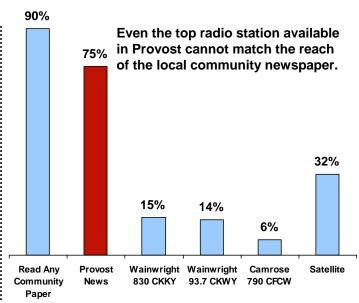
Automotive Supply or Service	45%
Computer Hardware or Software	41%
Department Stores including Clothing	60%
Drug Store or Pharmacy	59%
Fast Food Restaurant	29%
Furniture or Appliances or Electronics	54%
Grocery Store	66%
Home Improvement Store	62%
Investment or Banking Services	30%
Telecommunication and Wireless Products	34%
Other Products or Services	48%

COMMUNITY PRINT MEDIA VS. RADIO

A newspaper is often read by more than one person and has a long shelf life. Radio is a fragmented medium requiring many ads on many stations to effectively reach the market.



51% of Provost adults cannot be reached with commercial radio.



*did not listen to radio yesterday or listened to CBC only

Source: ComBase 2008/2009

^{**} read any community newspaper